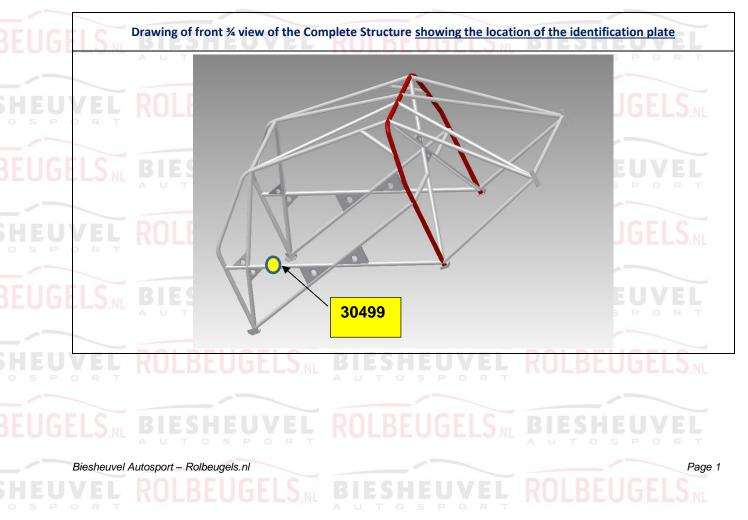



### UVEL ROLSAFETY CAGE SPECIFICATION UGELS

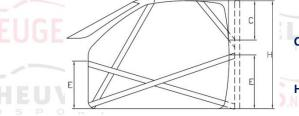
Biesheuvel Autosport is a KNAF certified company for installations off roll-bars This roll bar is built in under Annexe J artikel 253 self construction

HEU	Safety Cage Manufacturer	Biesheuvel Autosport ROLBEUGELS
O S P	Address	Rijksweg 37
BEUGE		4255 GE Nieuwendijk ELS BIESHEUVEL Netherlands
	Phone n° + Email	0021 182 402400
HEU	VEL Priorie n' + Email	info@biesheuvel.nl EIIVEI DOLDEUGELS

RELIGE	The struct	ure shown on this form is man	ufactured	for the following vehicle:	BIESHEU	VEL
	Make	AUTOSPOR BMW	Model	<u>M 240</u>	Year/Model Identifier	<u>2017</u>
HEU	Vehicle H *if applica	omologation Number(s)* able	B.NL B	N/ASHEUVEL	ROLBEUGE	LS.NL





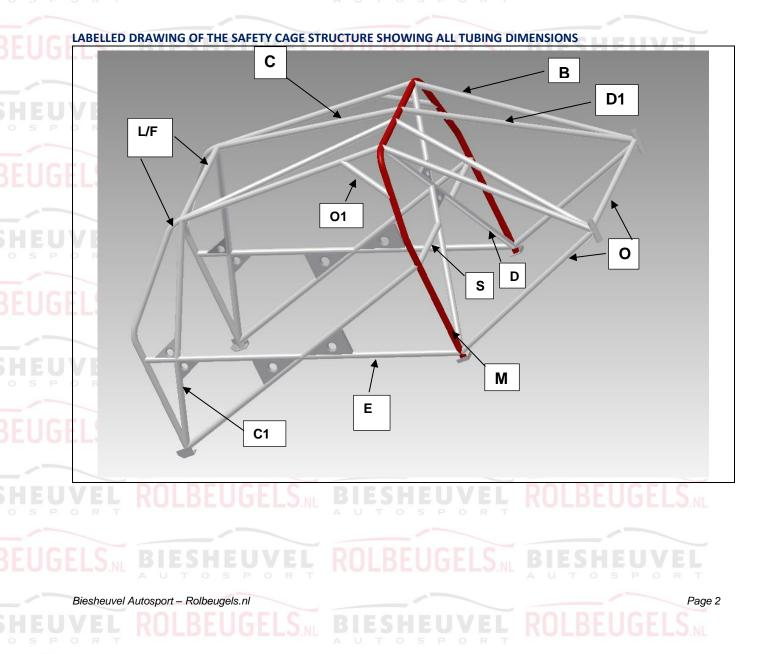


Γ



#### All Dimensions ± 5mm BIESHEUVEL ROLBEUGELS.NL BIESHEUVEL

Method of attachment to Body Shell	Welded		
Weight of Safety Cage, inc. fastenings	355 E S	e e kg	ROLBEUGELS







#### Biesheuvel Autosport Installation Number 30499

## UVEL ROLBEUGELS. BIESHEUVEL ROLBEUGELS.

All Dimensions <u>+</u> 0.1	mm <sub>s p c</sub>	RT	Show location of each type on drawing			
Tube / Member	Label	Grade of Steel	External Diameter (OD)	Wall Thickness	Min. Tensile Strength	
Main Rollbar	<u>M</u>	E235EN/10305-1	45.0 mm	2.5 Mm	480 N/mr	
Front/Lateral Rollbar	<u>L/F</u>	E235EN/10305-1	40.0 mm	2.0 Mm	480 N/mr	
Backstays	<u>_B</u>	E235EN/10305-1	40.0 mm	2.0 Mm	480 N/mr	
Main rollbar Diagonal members	o s <u>d</u> p c	E235EN/10305-1	40.0 mm	2.0 Mm S	480 N/mr	
Backstay Diagonal members	D1	E235EN/10305-1	40.0 mm	2.0 Mm	480 N/mr	
Roof Reinforcements	EU <u>c</u> JE	E235EN/10305-1	40.0 mm	2.0 Mm	480 N/mr	
Doorbars	E	E235EN/10305-1	40.0 mm	2.0 Mm	480 N/mr	
Windscreen Pillar Reinforcements	<u>C1</u>	E235EN/10305-1	40.0 mm	2.0 Mm	480 N/mi	
Harness Bar	<u>S</u>	E235EN/10305-1	40.0 mm	2.0 Mm	480 N/mr	
OPTINAL TUBES	<u>0</u>	E235EN/10305-1	40.0 mm	2.0 Mm	480 N/mr	
R OPTINAL TUBES	<u>01</u>	<u>DIN2391</u> 25CRM04	35.0 pmm	1.5 Mm	876 N/mr	
			mm	Mm	N/mi	
LS.NL BIES	HEUN	VEL ROL	BEUGmm	Mm	N/m	
A 0 1 1		R I	mm	mm	N/mr	
FL ROLR	FLIGE	S. BIES	mm		N/mi	
RT	LUUL	LU.NL AUT	OSPOR			
Total length	of all tubes < 40	0 mm OD	mm	15 m maximum		

		BIESHEUVEL A U T O S P O R T	
BEUGELS.NL	BIESHEUVEL A U T O S P O R T		
HEUVEL			

Biesheuvel Autosport - Rolbeugels.nl









# LBEUGELS.NL BIESHEUVEL ROLBEUGELS.NL

PHOTO 1 FRONT ¾ VIEW OF CAGE

РНОТО З

VIEW FROM SIDE OF CAR

SEUGE SEUGE




REAR ¾ VIEW OF CAGE



PHOTO 4 MAIN ROLLBAR TO FLOOR ATTACHMENT






BIESHEUVEL

Page 4

Biesheuvel Autosport – Rolbeugels.nl












Page 5

Biesheuvel Autosport – Rolbeugels.nl





SHOULDER HARNESS ATTACHMENT - CO DRIVER



**PHOTO 14** LOCATION OF INDENTIFICATION PLATE

SHOULDER HARNESS ATTACHMENT - DRIVER



**РНОТО 17** OTHER DETAILS OF CAGE







**PHOTO 18** OTHER DETIALS OF CAGE



Page 6

Biesheuvel Autosport - Rolbeugels.nl

		ROLBEUGELS.NL ROLBEUGELS.NL	Biesheuvel Autosport Installation Number 30499
	V.I.N. or Chassis Identification Number	WBA2J510XOVB85694	DOLDEUCELC
	Safety cage identification Number	<u>30499</u> 0 5 P 0 R T	KULBEUGELS.NL
	<ul> <li>has been manufactured so that a requirements and welded and demounta Homologation Regulations for Safety Cag</li> </ul>	escribed on this form and fitted to the ve ordance with the specifications and desig Il aspects of the Safety Cage design, ble joints and mountings, will be in confo	gn shown herein. including configuration and streng rmity with the requirements of the F
56	Manufacturer's Name	Biesheuvel Autosport	BIESHEUVEL
	Address	Rijksweg 37	AUTOSPORT
J	VEL ROLBEUGELS	4255 GE Nieuwendijk	ROLBEUGELS
_		Netherlands	Insert
jE	Phone n° + Email ESHEUVE	0031 183 403400 info@biesheuvel.nl	A U T O BER, O R T
	Signature: ROLBEUGELS		ROLBEUGELS
	Name of Signatory <sup>#</sup> :	N Biesheuvel	RIESHEUVEL
	MANUFACTURER'S AGENT: (For Safety C The following Agent is authorised to act o Agent's Name		is Safety Cage design.
E	Address BIESHEUVE	Bredesteeg 2 4255 GH Nieuwendijk	
J	Phone n° + Email	Netherlands 0031 622607952 info@rolbeugels.nl	ROLBEUGELS
1	Instructions to the installer of the Safe	ty Cage DOL DE LICEIC	BIESHEUVEL
	AUTOSPOR		AUTOSPORT
J	ROLBEUGELS	BIESHEUVEL	ROLBEUGELS
	ISM BIESHEUVE	ROLBEUGELS.	BIESHEUVEL

